

Newton Public Schools Student Health Survey

Presentation





Background

The Center for Disease Control and Prevention (CDC) Youth Risk Behavior Survey (YRBS) is a national school-based survey that monitors health risk behaviors that contribute to the leading causes of death and disability among youth and young adults. These include:

- Behaviors that contribute to unintentional injuries and violence;
- Sexual behaviors;
- Substance use;
- Unhealthy dietary behaviors; and,
- Inadequate physical activity.

The YRBS also measures other high priority health-related behaviors and protective factors. These include:

- Prevalence of obesity;
- Attitudes and perceptions related to substance use;
- Food and housing insecurity;
- Youth assets;
- Academic achievement; and,
- Sexual identity and sex of sexual contacts.

Newton Public Schools engaged with John Snow, Inc. (JSI), a public health consulting firm, to support this initiative. Newton Public Schools and JSI worked to develop, administer, and analyze the middle and high school surveys.

Sample

In February 2023, the Student Health Survey was administered to all high school and middle school students. The data were cleaned and surveys not included in the final analysis when a student started but did not complete any of the questions, completed less than 50% of the questions, or took less than 50% of the average time to complete the survey.

Overall, 71% of high school students (N=2790) and 89% of middle school students (N=2486) were included in the analyses.

KEY TERMS AND ACRONYMS

- MA '21 2021 Massachusetts Youth Health Survey data
- 6 6th grade
- 7 7th grade
- 8 8th grade
- 9 9th grade
- 10 10th grade
- **11** 11th grade
- 12 12th grade
- M Male
- F Female
- **TGD** Transgender and Gender Diverse (transgender, non-binary, genderfluid, genderqueer, another gender, questioning)
- LGBQ+ Lesbian, gay, bisexual, another sexual orientation, questioning
- H/L Hispanic/Latino
- SpEd Receives special education services

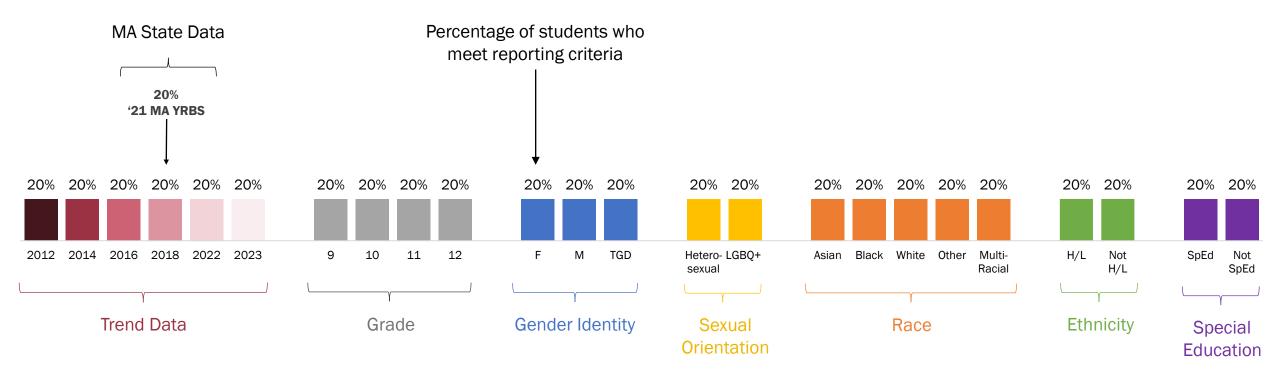
Sample

| High School Student Characteristics | |
|-------------------------------------|------|
| Grade | |
| 9 th | 783 |
| 10 th | 717 |
| 11 th | 691 |
| 12 th | 568 |
| Gender Identity | |
| Woman/Girl | 1308 |
| Man/Boy | 1261 |
| TGD | 172 |
| Chose not to respond | 25 |
| Sexual Orientation | |
| Heterosexual | 1933 |
| LGBQ+ | 720 |
| Not sure/Chose not to respond | 91 |
| Race | |
| Asian | 560 |
| Black | 118 |
| White | 1564 |
| Another Race | 335 |
| Multi-Racial | 171 |
| Ethnicity | |
| Hispanic/Latino | 288 |
| Not Hispanic/Latino | 2470 |
| Special Education | |
| Yes | 364 |
| No | 2213 |

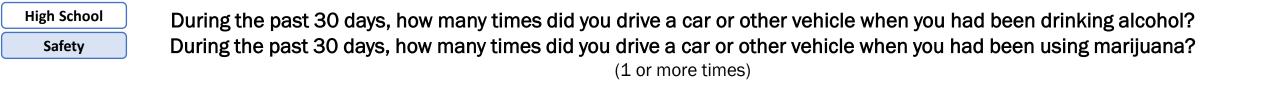
| Middle School Student Characteristics | |
|---------------------------------------|------|
| Grade | |
| 6 th | 817 |
| 7 th | 776 |
| 8 th | 873 |
| Gender Identity | |
| Woman/Girl | 1156 |
| Man/Boy | 1161 |
| TGD | 139 |
| Chose not to respond | 23 |
| Sexual Orientation | |
| Heterosexual | 1766 |
| LGBQ+ | 473 |
| Not sure/Chose not to respond | 142 |
| Race | |
| Asian | 474 |
| Black | 150 |
| White | 1203 |
| Another Race | 303 |
| Multi-Racial | 297 |
| Ethnicity | |
| Hispanic/Latino | 271 |
| Not Hispanic/Latino | 2168 |
| Special Education | |
| Yes | 296 |
| No | 1860 |

Reporting on the YRBS

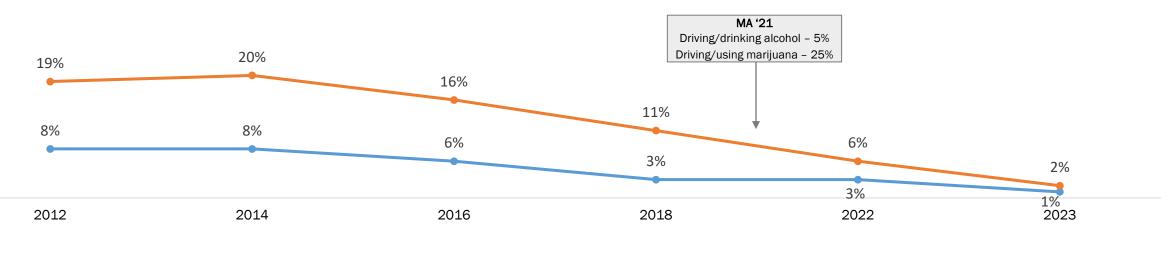
Throughout this report, we show differences by grade, gender identity, race, ethnicity, sexual orientation, and special education. Some students have a higher prevalence of many health-risk behaviors. These are noted throughout the report as being more or less likely to report the behavior than another group. In addition, changes over time and comparisons to 2021 Massachusetts data are noted.



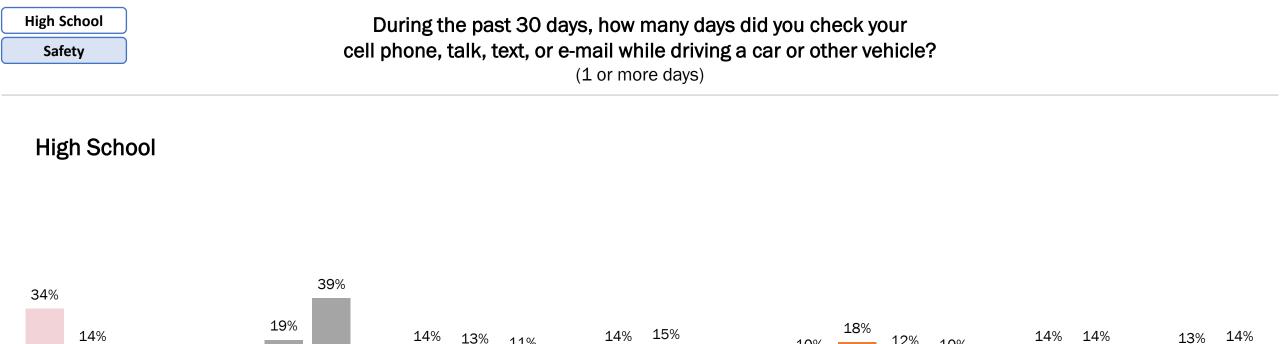




High School



---Drove when they had been drinking alcohol ---Drove when they had been using marijuana



H/L

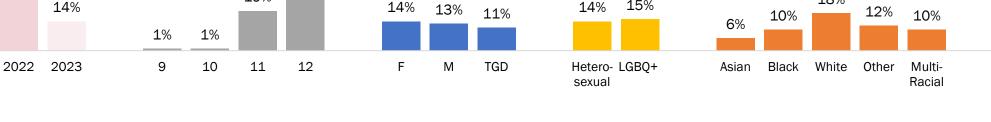
Not

H/L

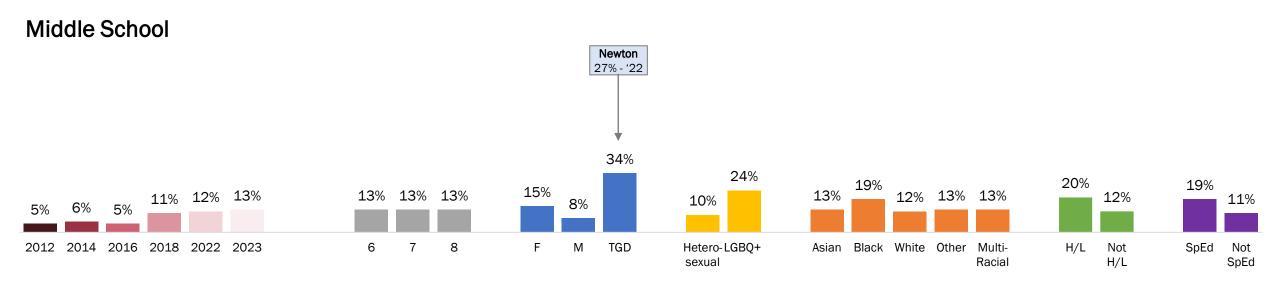
SpEd

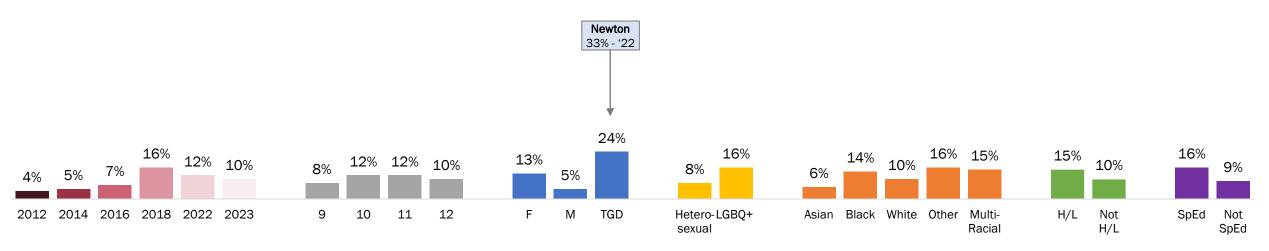
Not

SpEd

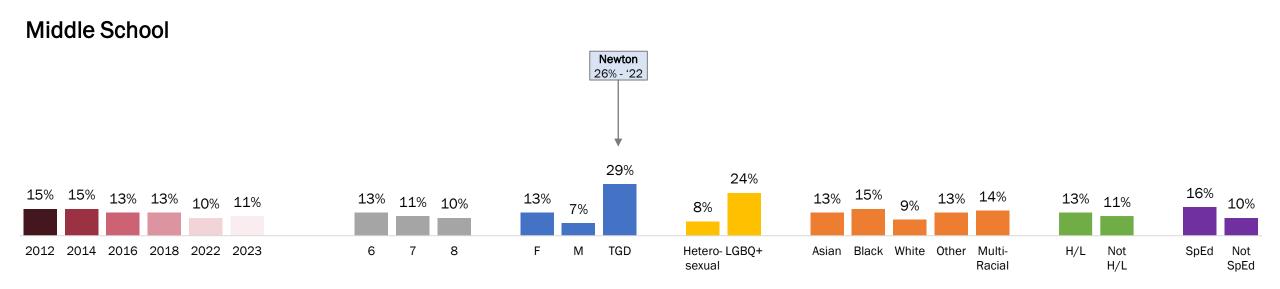




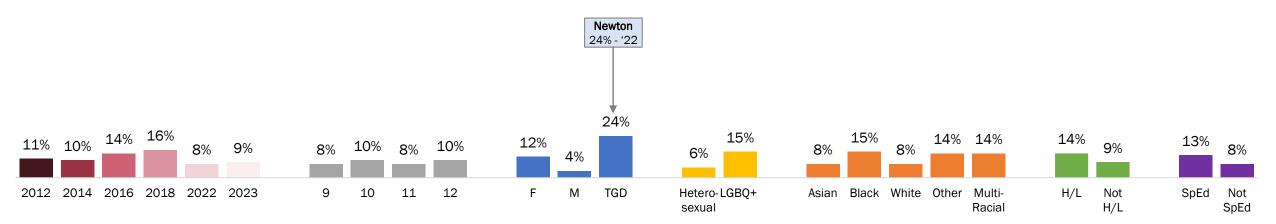


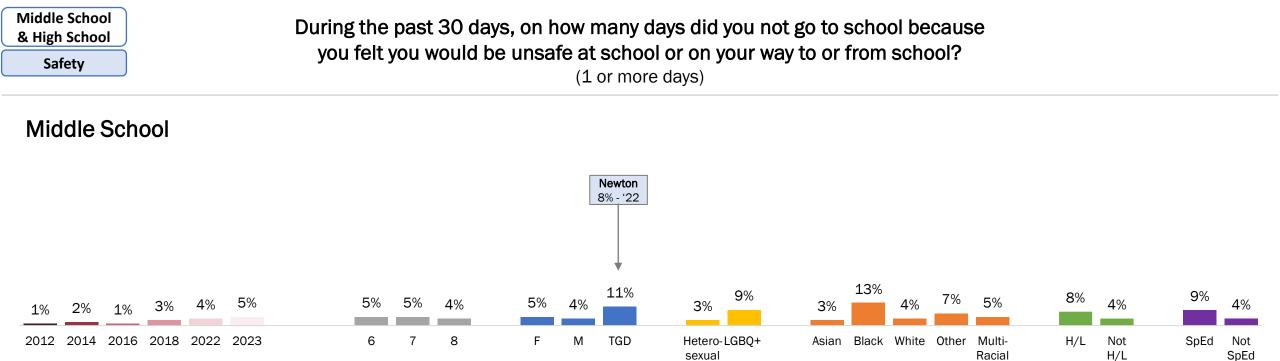


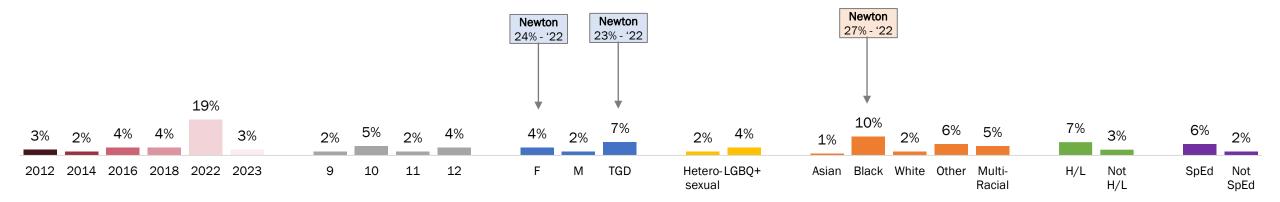




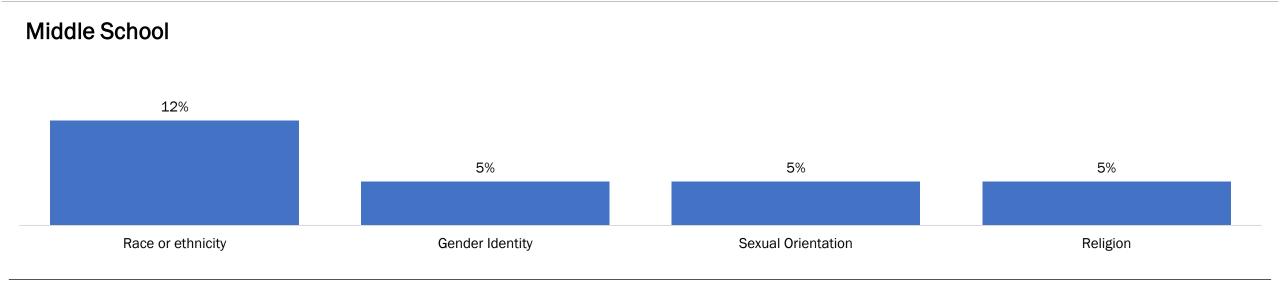
High School







During the past 12 months, how often have you felt that you were treated badly or unfairly in school because of your race or ethnicity? During the past 12 months, how often have you felt that you were treated badly or unfairly in school because of your gender identity? During the past 12 months, how often have you felt that you were treated badly or unfairly in school because of your sexual orientation? During the past 12 months, how often have you felt that you were treated badly or unfairly in school because of your sexual orientation? During the past 12 months, how often have you felt that you were treated badly or unfairly in school because of your religion? (sometimes, most of the time, always)



High School

Middle School

& High School

Discrimination



Middle School & High School Discrimination

F

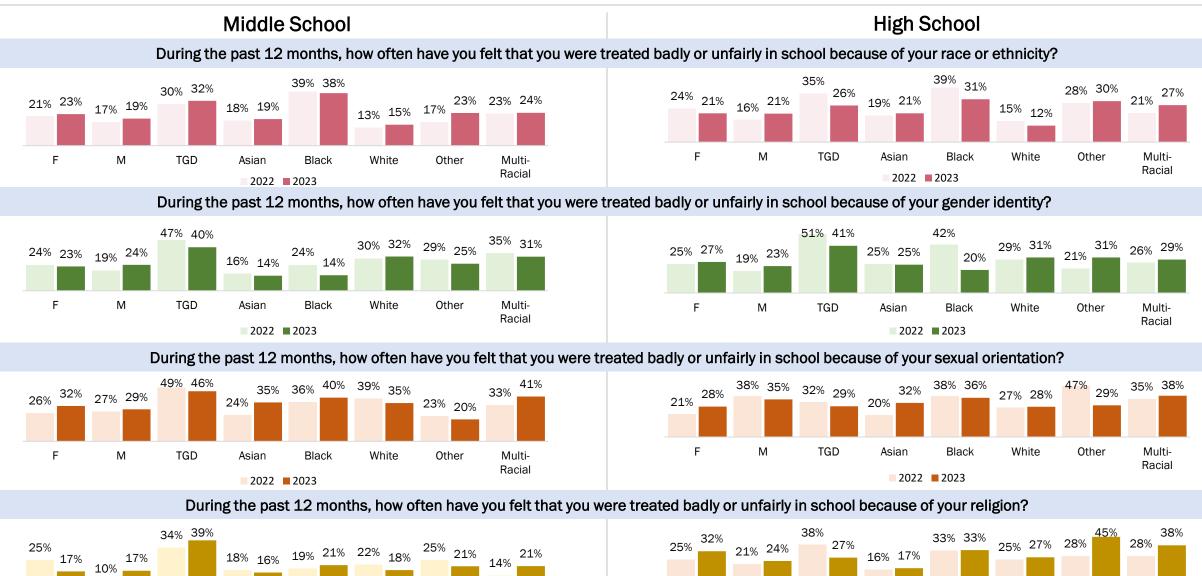
Μ

Experienced discrimination by gender identity and race

(sometimes, most of the time, always)

F

Μ



Multi-

Racial

TGD Asian Black White Other

2022 2023



Multi-

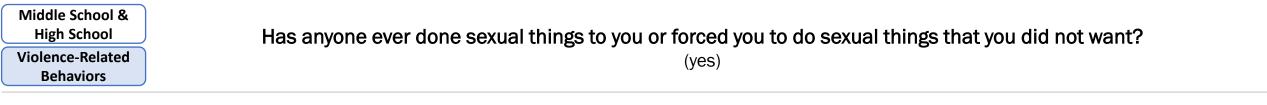
Racial

| Middle School & High School | During this school year (since September), on how many days did |
|--------------------------------|---|
| Violence-Related | you carry a weapon such as a gun or knife on school property? |
| Behaviors | (1 or more days) |

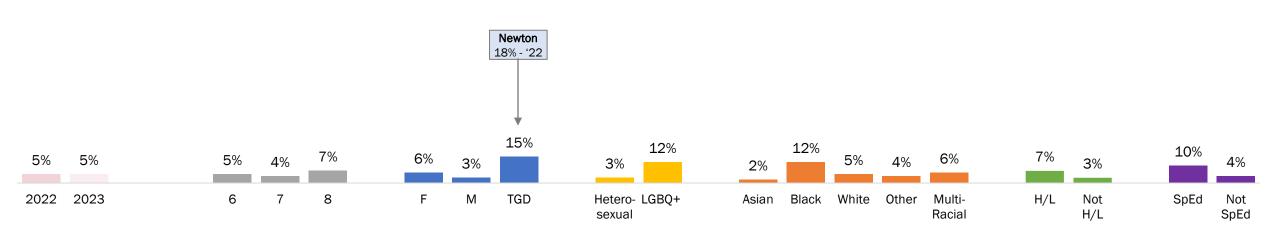
Middle School

| 1% | 2% | 1% | 1% | 0% | 2% | 6% | <u>1%</u> 3% | 1% | 3% | 1% | 3% | 1% | _1% | 1% | 3% | 1% |
|-------------|----|----|----|----|----|-----|-------------------------|-------|-------|-------|-------|------------------|-----|------------|------|-------------|
| 2023 | 6 | 7 | 8 | F | М | TGD | Hetero- LGBQ+ sexual | Asian | Black | White | Other | Multi- Racial | H/L | Not H/L | SpEd | Not SpEd |
| High School | | | | | | | | | | | | | | | | |
| | | | | | | | | | | | | | | | | |

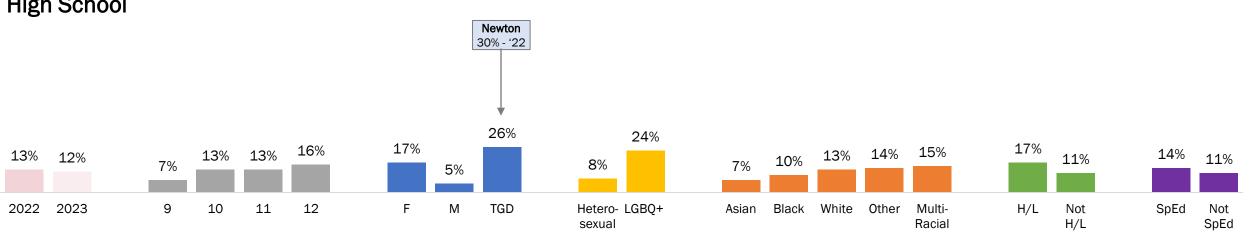
| 1% | 2% | 2% | 1% | 1% | 1% | 1% | 7% | 1% | 3% 1% | 3% | 1% | 2% | 3% | 2% | 1% | 3% | 1% |
|------|----|----|----|----|----|----|-----|----------------------|-----------|-------|-------|-------|------------------|-----|------------|------|-------------|
| 2023 | 9 | 10 | 11 | 12 | F | М | TGD | Hetero- LG sexual | BQ+ Asian | Black | White | Other | Multi- Racial | H/L | Not H/L | SpEd | Not SpEd |

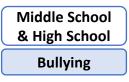




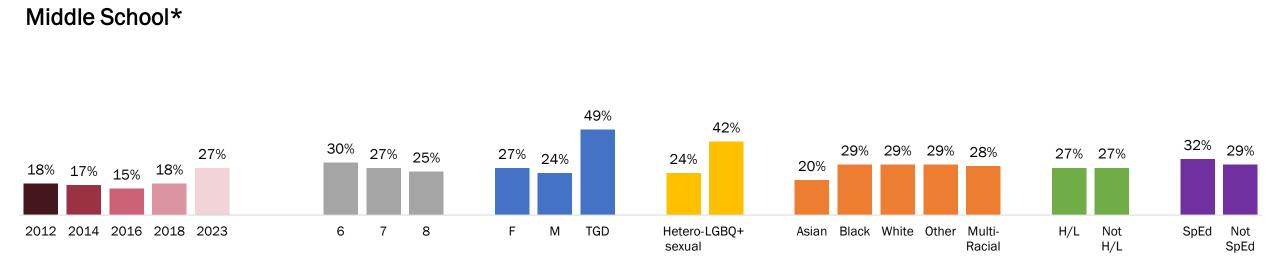




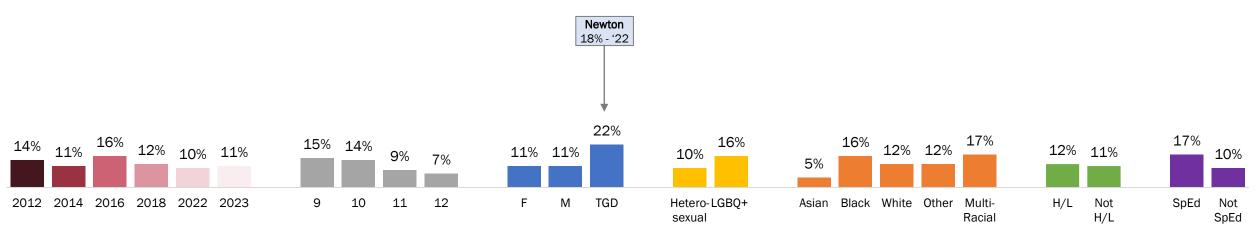




During the past 30 days, on how many times were you bullied in school? (1 or more times)



High School

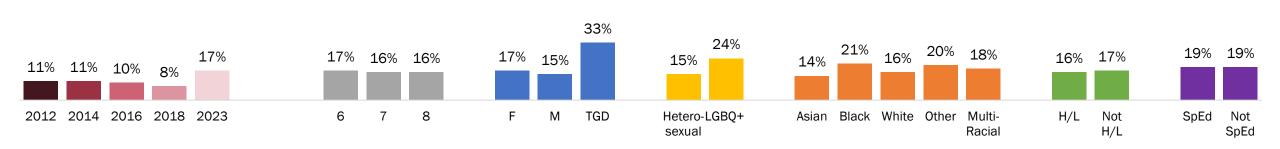


*This question was not asked on the 2022 Middle School survey.

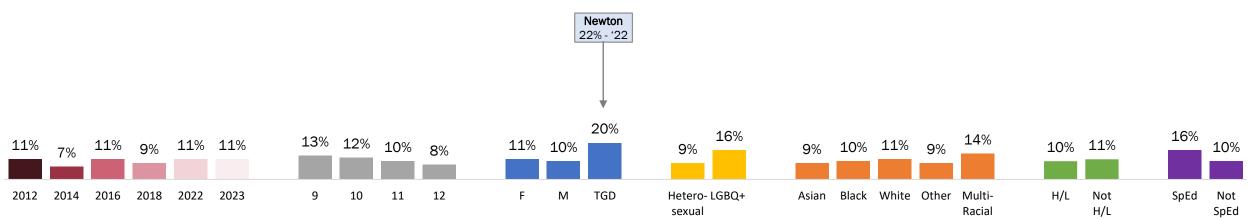


During the past 30 days, on how many times were you bullied electronically? (1 or more times)




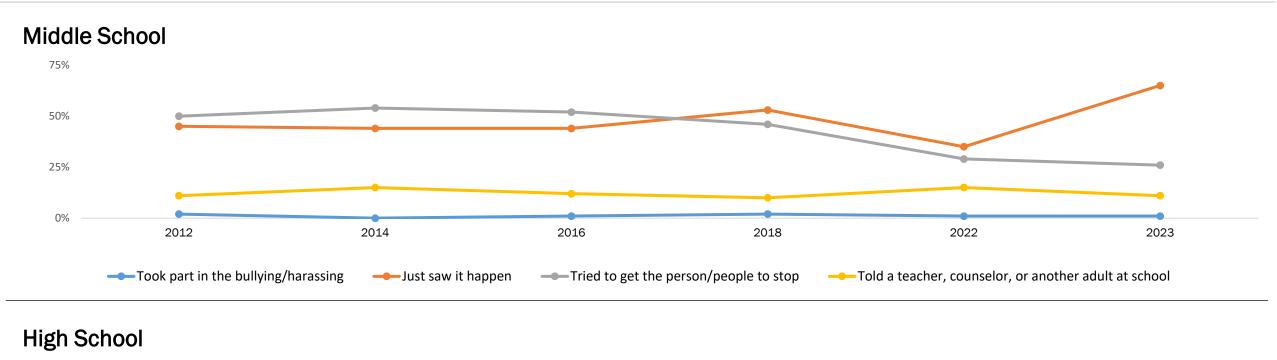


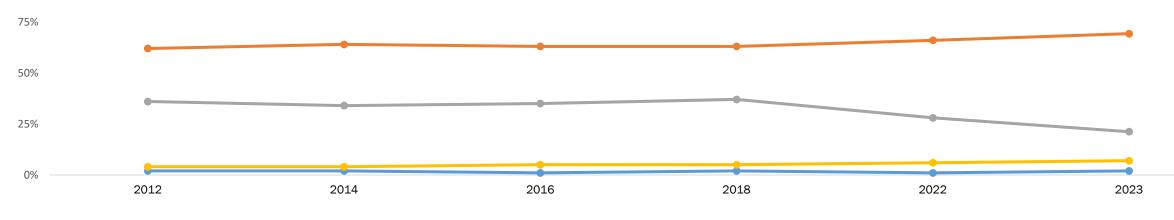
High School



 $\ensuremath{^*\text{This}}$ question was not asked on the 2022 Middle School survey.







----Took part in the bullying/harassing ----Just saw it happen ----Tried to get the person/people to stop -----Told a teacher, counselor, or another adult at school



2012 2014 2016 2018 2022 2023

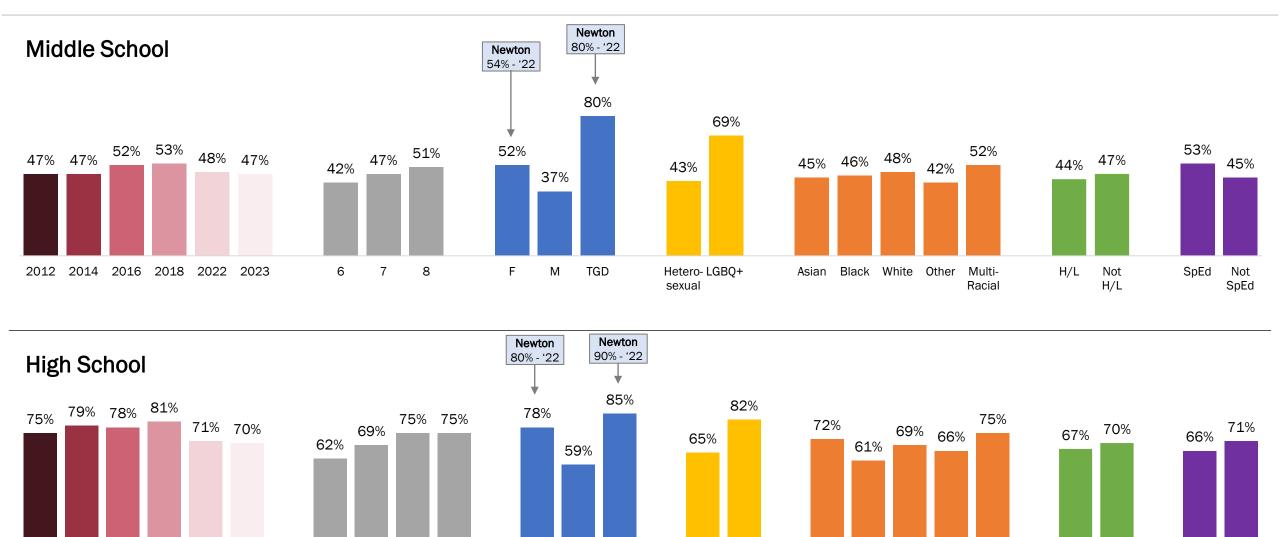
10

11

9

12

Overall, how stressful is your life? (somewhat stressful, very stressful)



TGD

F

Μ

Hetero-LGBQ+

sexual

Asian Black White Other Multi-

Racial

H/L

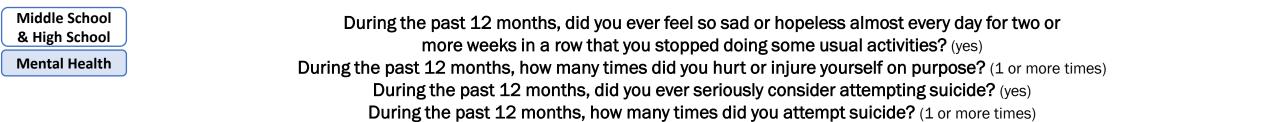
Not

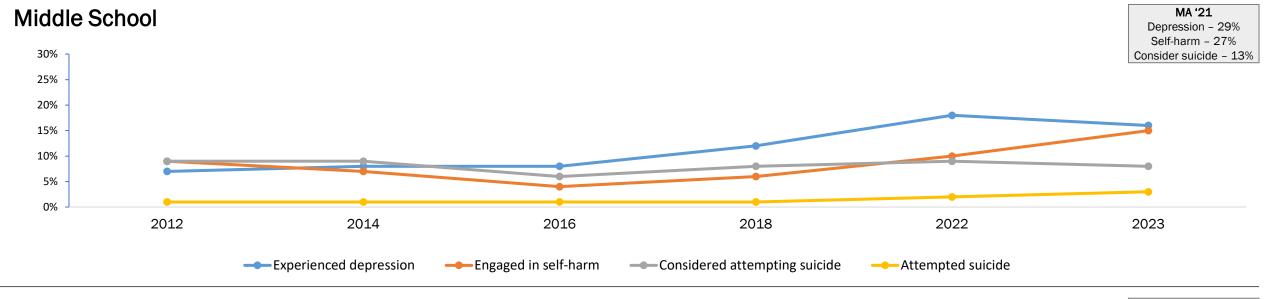
H/L

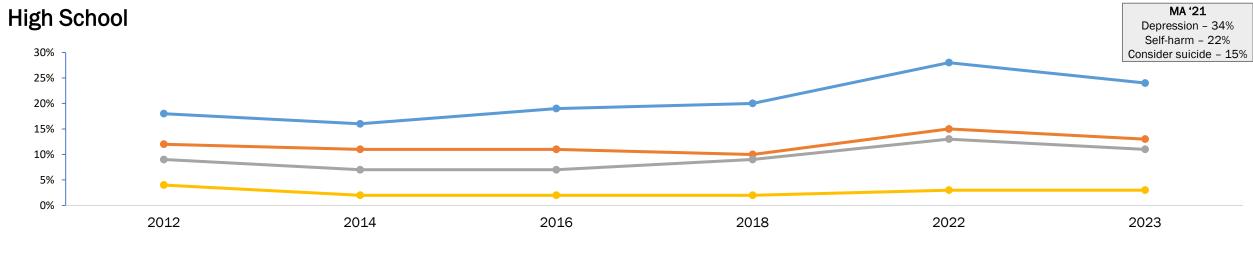
SpEd

Not

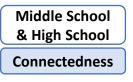
SpEd



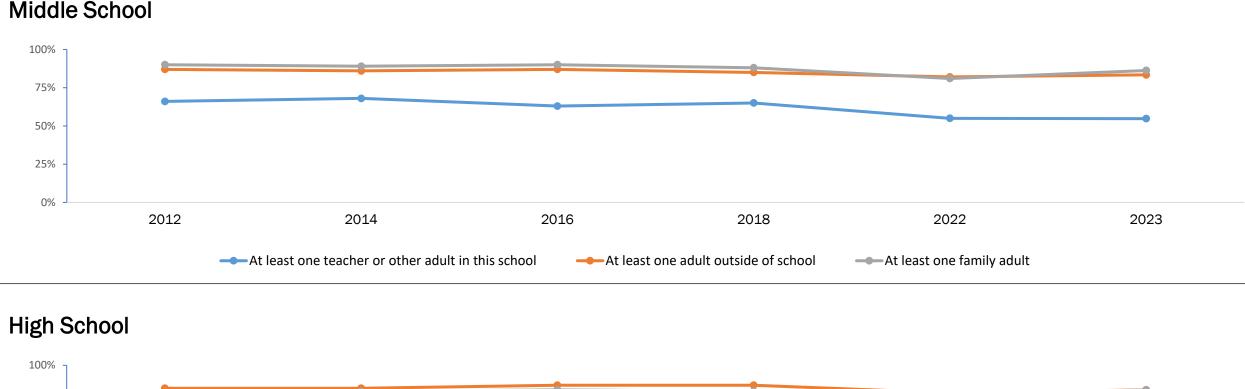


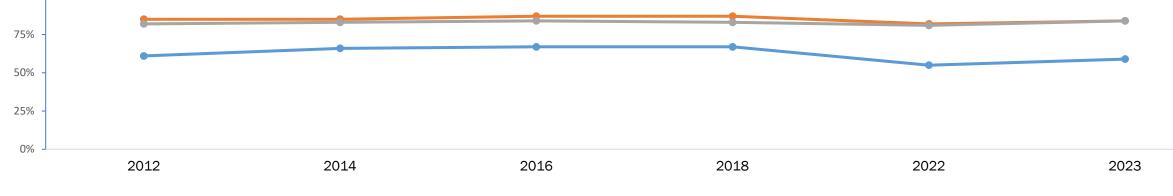


--- Experienced depression --- Engaged in self-harm --- Considered attempting suicide --- Attempted suicide



Is there at least one teacher or other adult in this school that you can talk to if you have a problem? (yes) Is there at least one adult outside of school that you can talk to if you have a problem? (yes) Is there at least one adult in your family that you can talk to if you have a problem? (yes)





 & High School Connectedness

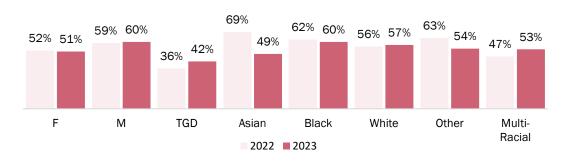
Middle School

Adult supports by gender identity and race

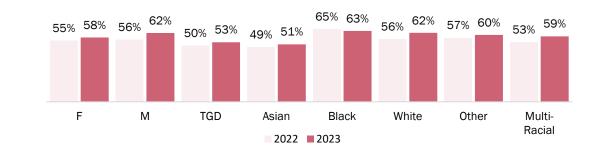
(yes)

Middle School

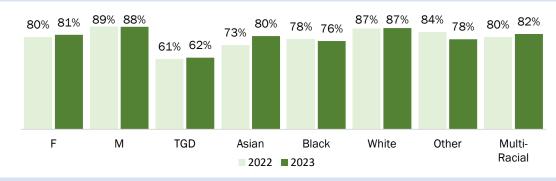
High School

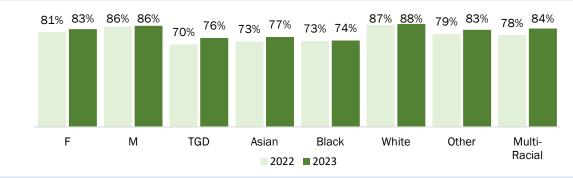


Is there at least one teacher or other adult in this school that you can talk to if you have a problem?

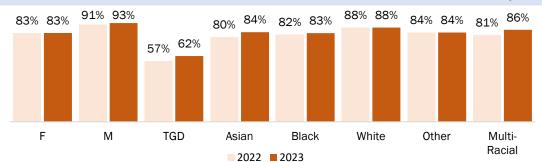


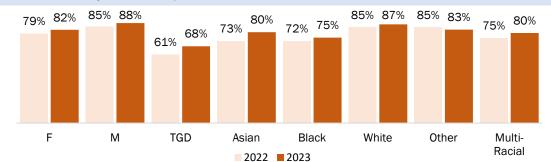
Is there at least one adult outside of school that you can talk to if you have a problem?





Is there at least one adult in your family that you can talk to if you have a problem?

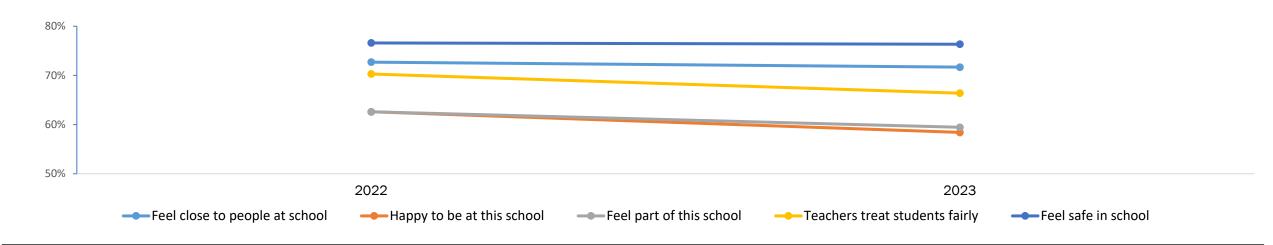


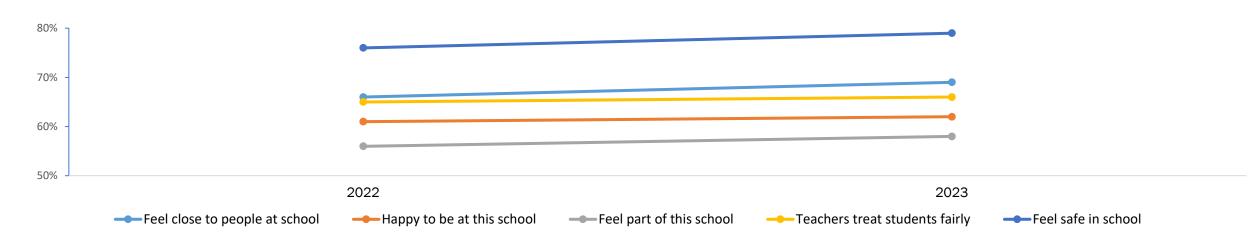




How much do you agree or disagree that you feel close to people at this school? (agree, strongly agree) How much do you agree or disagree that you are happy to be at this school? (agree, strongly agree) How much do you agree or disagree that you feel like I am part of this school? (agree, strongly agree) How much do you agree or disagree that the teachers at this school treat students fairly? (agree, strongly agree) How much do you agree or disagree that you feel safe in my school? (agree, strongly agree)

Middle School

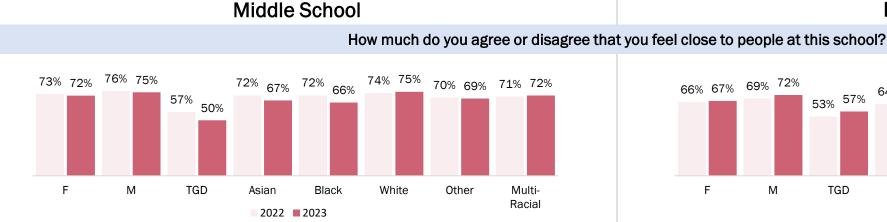


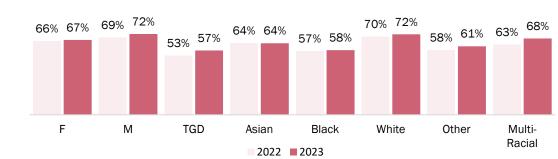


Middle School & High School Connectedness

Sense of belonging by gender identity and race

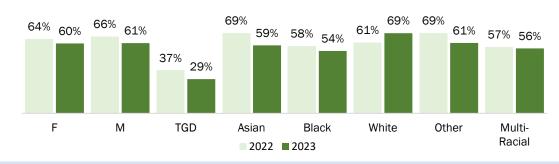
(agree, strongly agree)

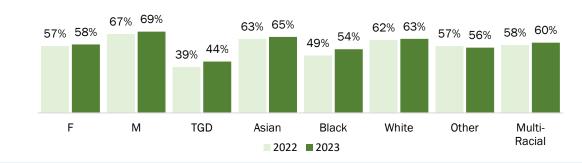




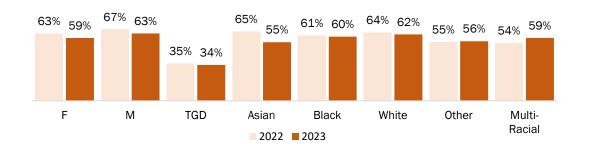
High School

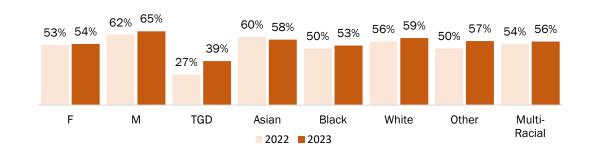
How much do you agree or disagree that you are happy to be at this school?

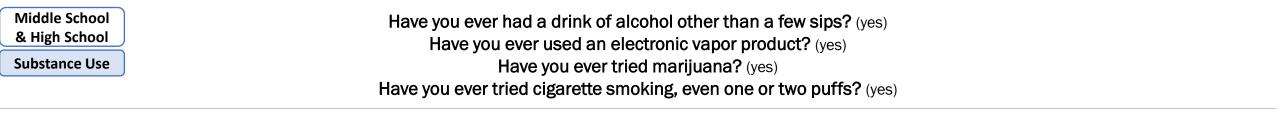


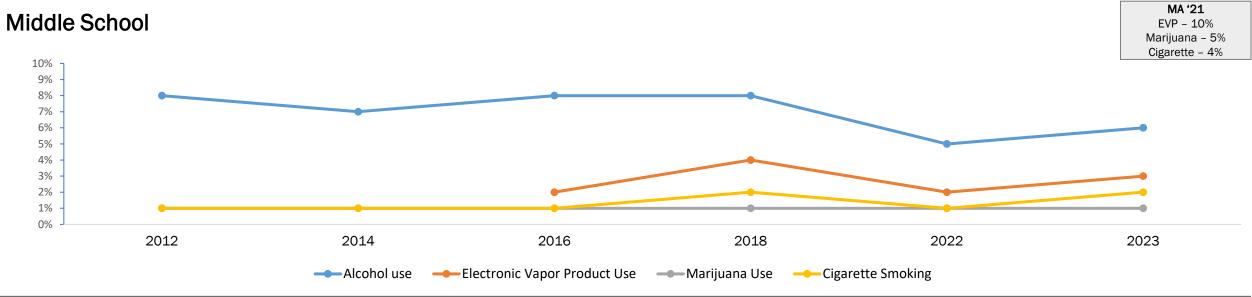


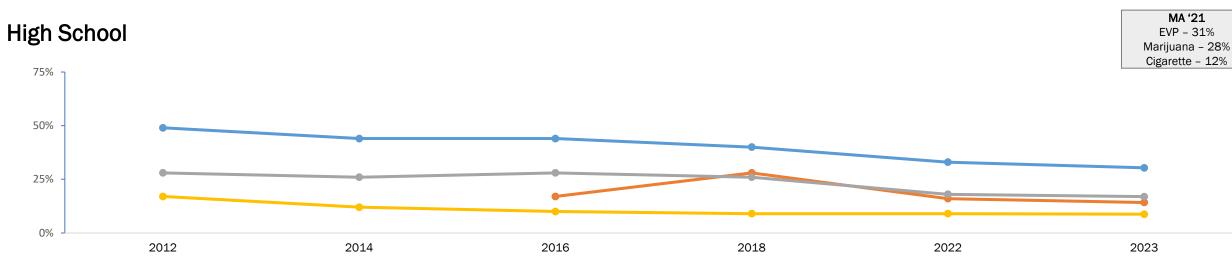
How much do you agree or disagree that you feel like I am part of this school?



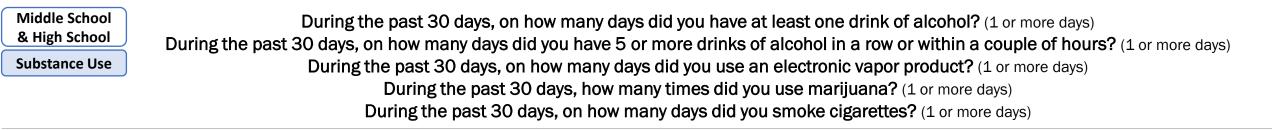


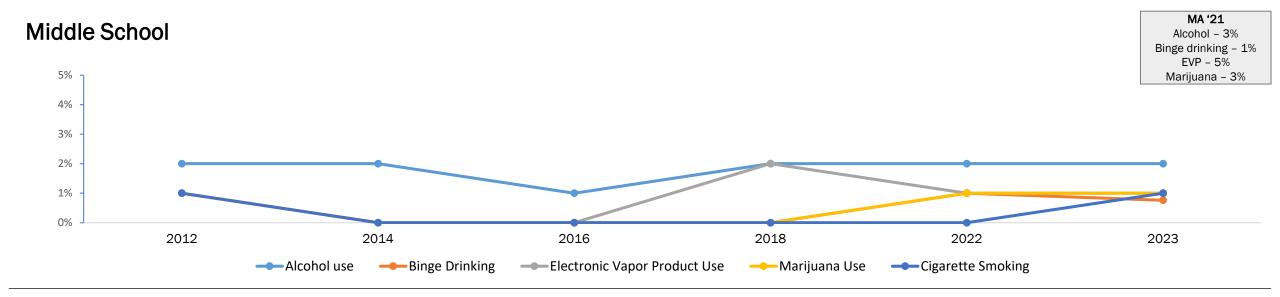


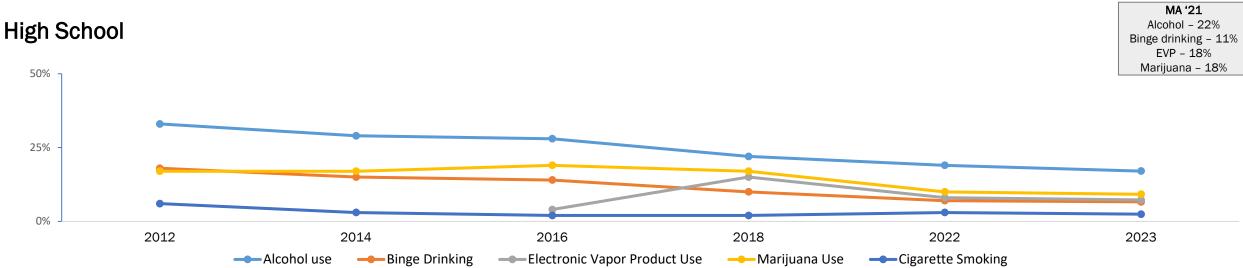


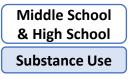


----Alcohol use -----Electronic Vapor Product Use ------Marijuana Use -----Cigarette Smoking



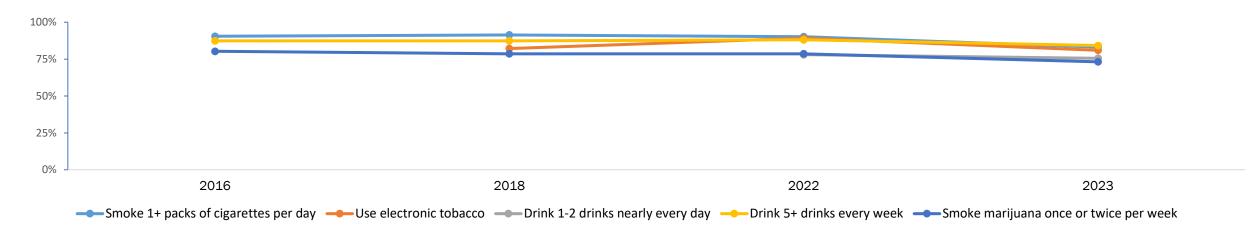


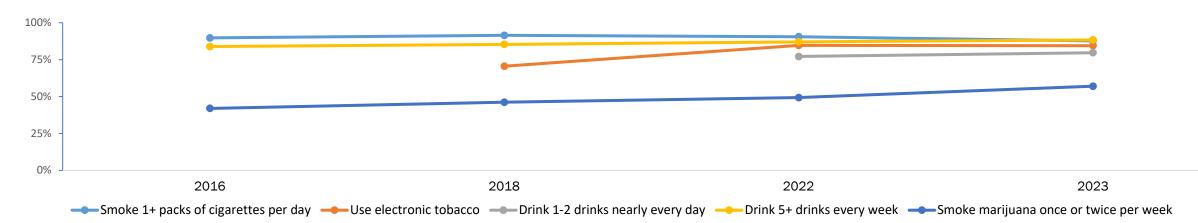


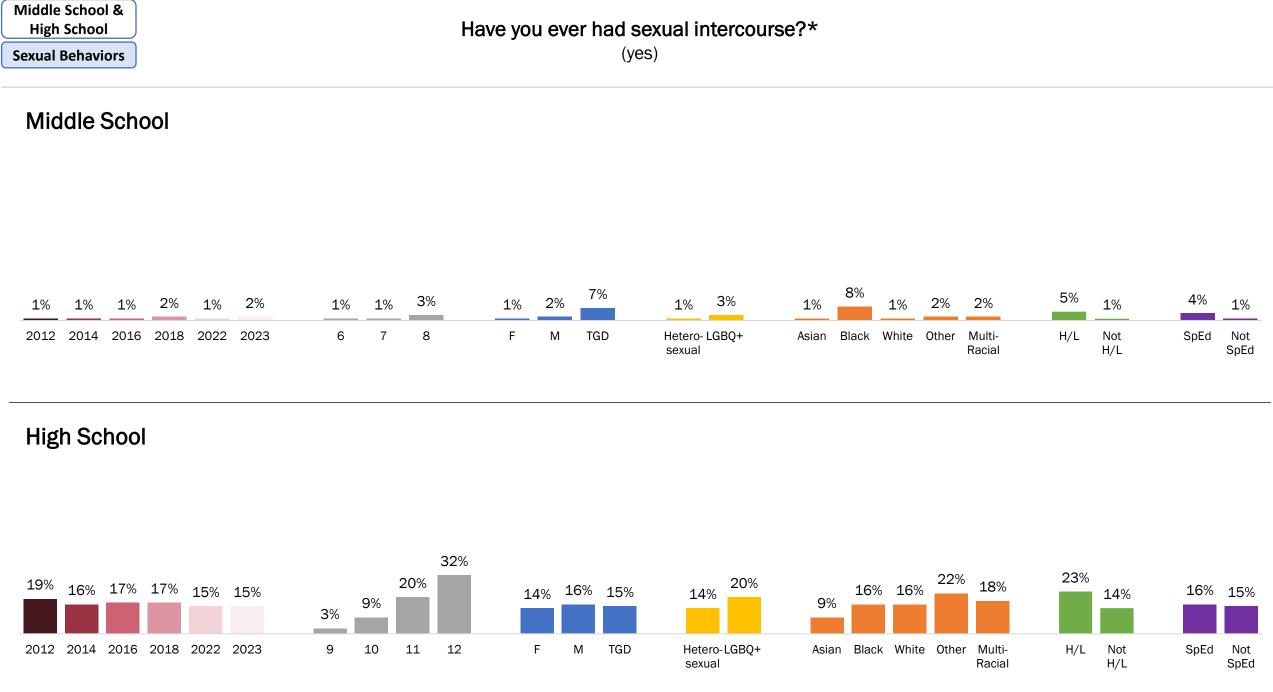


How much do you think people risk harming themselves if they smoke 1 or more packs of cigarettes per day? (moderate risk, great risk)
How much do you think people risk harming themselves if they use electronic tobacco? (moderate risk, great risk)
How much do you think people risk harming themselves if they drink 1 or 2 drinks of alcohol nearly every day? (moderate risk, great risk)
How much do you think people risk harming themselves if they drink 5 or more drinks of alcohol twice a week? (moderate risk, great risk)
How much do you think people risk harming themselves if they smoke marijuana once or twice a week? (moderate risk, great risk)

Middle School





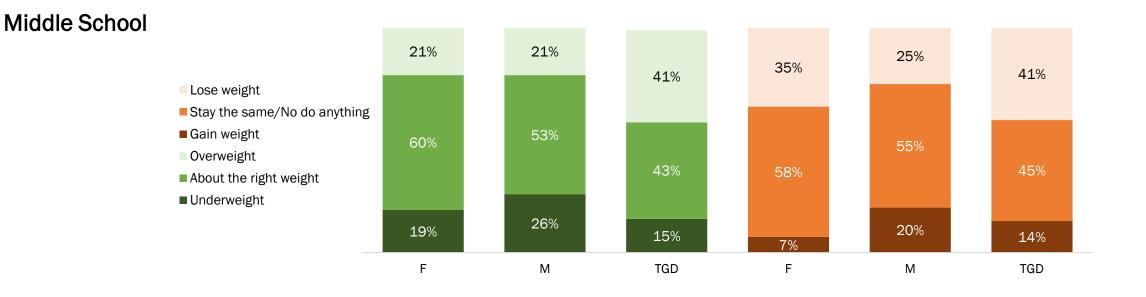


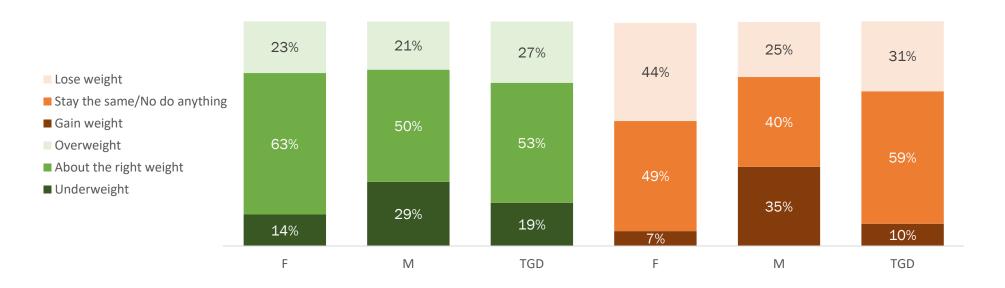
*In 2022 the word "consensual" was included in this question.

Middle School & High School

Weight

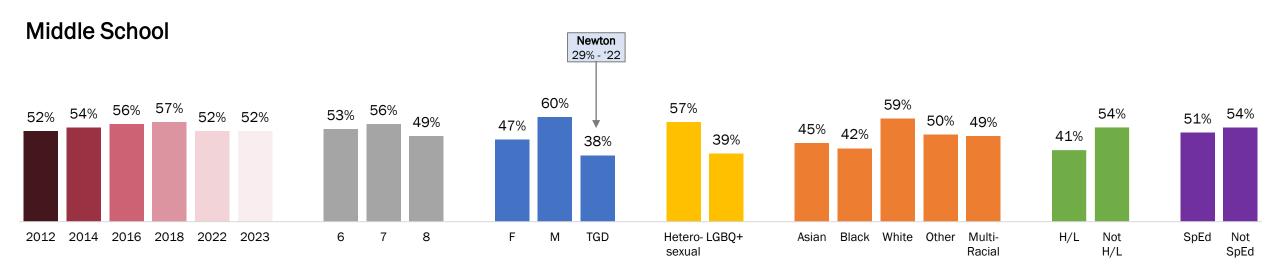
How would you describe your weight? (very underweight/underweight, about the right weight, overweight/very overweight) Which of the following are you trying to do about your weight? (lose weight, gain weight, stay the same weight, not do anything)

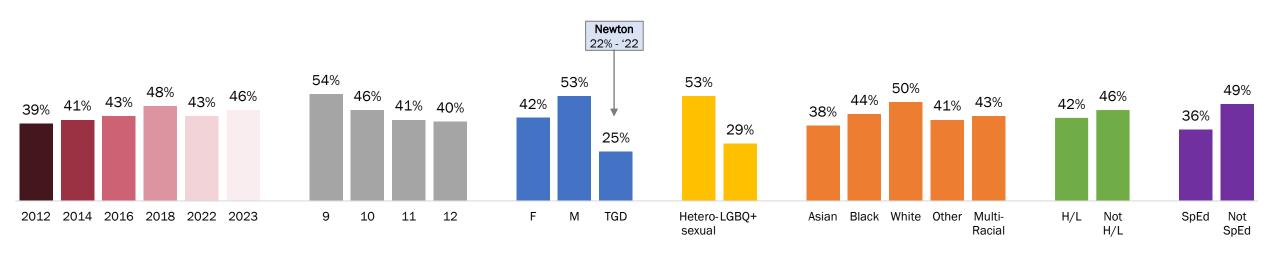


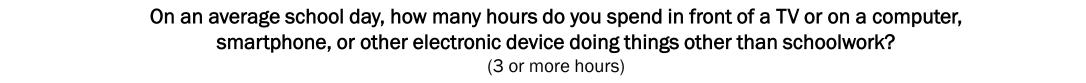


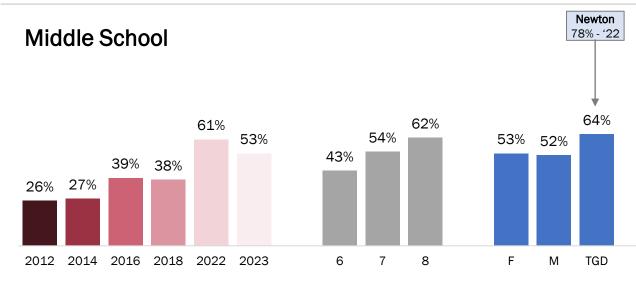
Middle School & High School Physical Activity

During the past 7 days, on how many days were you physically active for a total of at least 60 minutes per day? (5 or more days)





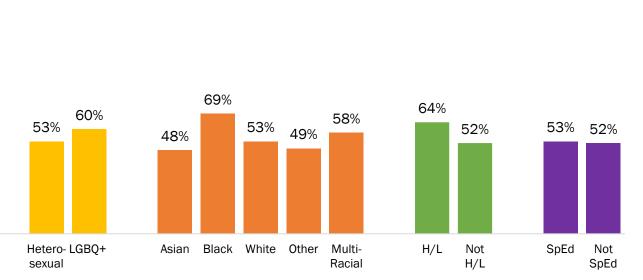


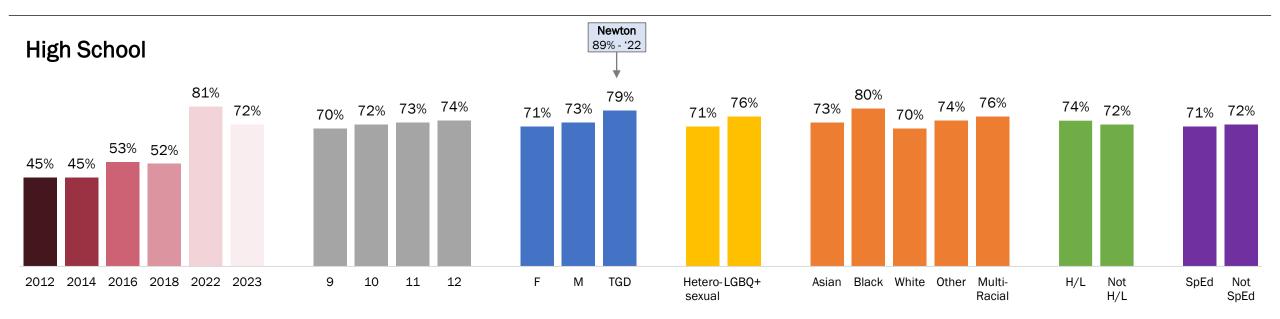


Middle School &

High School

Physical Activity





On how many of the past 7 days did you eat breakfast? (6 or 7 days)



Middle School & High School

Nutrition

